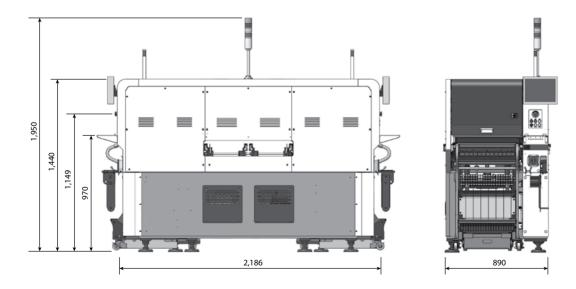
#### Cutting-edge Modular Mounter

## **HM520**

Specifications						
Machine Type		High Speed Machine	LED Machine	Multi Function Machine		
The Number of Spindles		20 Spindle x 2 Gantry (Rotary Type)		6 Spindle x 2 Gantry (Piano Type)		
Placement Speed		80,000 CP	60,000 CPH (Optimum)			
Chip		±25 μm	±40 μm @ Cpk ≥ 1.0			
Placement Accuracy	IC		±30 μm @ Cpk ≥ 1.0			
Common ant Donne	Size	0201 ~	0402 ~ □ 55 mm			
Component Range	Max. Height	2 mm		15 mm		
PCB Size (mm)	Single	Standard: L510 x W580, Option: L750 x W580				
	Dual	Standard: L510 x W310, Option: L750 x W310				
PCB Thickness (mm)		0.3 ~ 4.2				
Feeder Capacity (8 mm Standard)		80 ea (Docking Cart)	8 ea (Fixed Base)	80 ea (Docking Cart)		
Utility	Power	3 Phase, AC 200V / 208V / 220V / 240V / 380V / 415V ±10%				
	Power	Max. 4.2 kVA				
	Air Consumption	100 Nℓ/min				
Weight (kg)		Approx. 1,605				
External Dimension (mm)		L890 x D2,312 x H1,921				



- 6, Pangyo-ro 319beon-gil, Bundang-gu, Seongnam-si, Gyeonggi-do 13488, Korea
- Tel: +82-70-7147-6323, 6311 Fax: +82-31-8018-3721









## **Cutting-edge Modular Mounter**

# HM520



## **Cutting-edge Modular Mounter**

# HM520

Actual productivity is highest among machines of the same class and is optimized to high quality production

Configures a flexible production line by applying a modular head and various production modes

Realizes unmanned, non-stop, and zero defect production using the Smart Factory S/W Solution



### **T-Solution**

T-IT

Provides solutions for component misplacement prevention and material production history management

#### **T-OLP**

Plans the production order of various PCB files with optimum production conditions

#### **T-PNP**

Maintains optimum quality through a real time diagnosis report

#### **T-Mobile**

Monitors the production status anywhere, anytime, using a tablet PC and smart watch



## HIGH PRODUCTIVITY

#### 20 Spindle Head

Quickly recognizes 20 spindles simultaneously with the fix camera by designing the head to be small and light.



## High Speed and High Definition Fix Camera

Possible to do high speed and high-precision placement of Mini LED chips as well as microchips (0402, 0603) for mobile phone PCBs using the high definition camera without a reduction of actual productivity.



#### HM Feeder (8 mm)

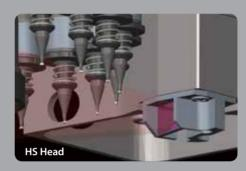
Developed a new HM feeder, which reduce feeding time by approximately 24%.




## HIGH RELIABILITY

#### Prevents Non-insertion by the Side View Camera

Prevents non-placement of a component by checking for the existence of a nozzle and the posture of a pickup component during production and by performing an inspection before and after component placement. In addition, prevents a pickup/placement error by measuring the component height in real time to correct the deviation of a component (material) automatically.

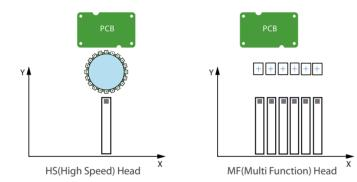






#### **Optimized LED Production**


Ensures optimized production with a minimum number of feeders by applying the rotary head, realizing actual productivity of a Max. of 74,000 CPH.



## Improved Productivity per

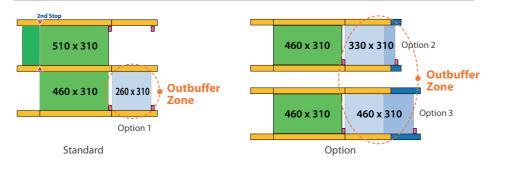
Increases the productivity per unit area significantly by minimizing the machine length while increasing the length of an available PCB.

(140% compared to DECAN Series models)



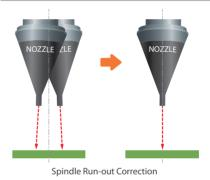
#### **Adopts an Outbuffer**

Increases actual productivity by adding an Outbuffer Extension as an option to reduce the transfer time between boards.



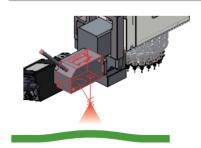
## Corrects Pickup/Placement Coordinate Automatically

Corrects the X-Y pickup position and prevents misplacement automatically by tracing the COR data based on the center of the nozzle.

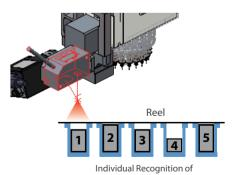


#### **Height Sensor**

Picks up an component using the height sensor without performing separate teaching and automatically corrects the difference in the placement height due to PCB warping.



Recognition of PCB Warp

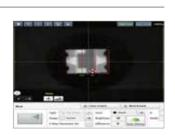


## Function to Check for LED Component Flip-over

Prevents a defective placement by checking for component flip-over using the Vision Camera.

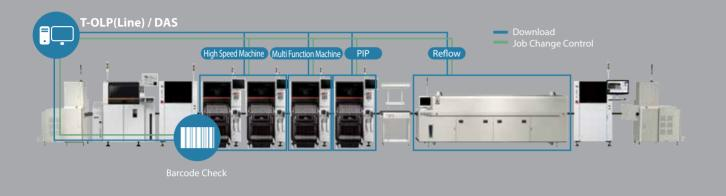






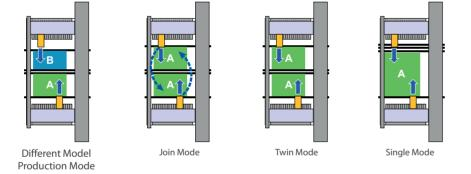
## **FLEXIBLE PRODUCTION**

#### **Family Job Change**



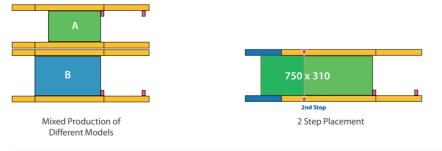
#### **Provides Various Production** Modes

Helps the user to achieve the optimum production conditions by selecting a production mode suitable for the production environment.



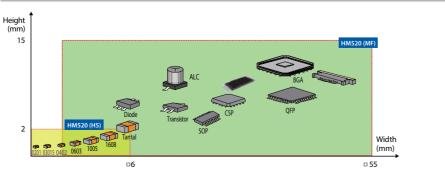
### Flexible Applicability to PCBs

Allows mixed production of different models by applying the dual lane, and applies 2 Step placement to be able to respond to up to 750 mm PCBs.



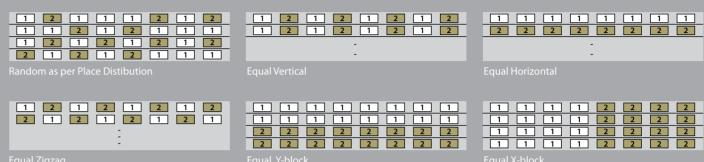
#### Range of Applicability to **Components**

Possible to place components from 0201 microchips to a maximum of 55mm components, with a height of a maximum of 15 mm.



## **EASY OPERATION**

#### **LED Rank / Random**



#### **Automatic Nozzle** Rearrangement

The fiducial camera recognizes the barcode of the ANC and nozzles to help ensure the optimum rearrangement of nozzles on the ANC block.



#### **Multi-Vendor Component** Support

Manages the same components supplied from two companies as a one Part Name to help create a PCB program and improves the component recognition loss rate due to a difference in vendors.





#### Improves Convenience When **Using Peripheral Devices**

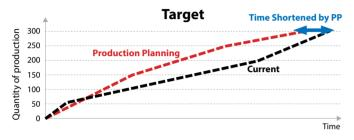
It is possible to install a flux dipping unit or 7 sets of 8mm based feeders additionally at the left of the tray feeder. It is also possible to perform cross installation of the tray feeders and docking cart easily within one minute by recognizing them automatically.



## **SOFTWARE SOLUTIONS**

#### Offline Programming (T-OLP)

- Provides CAD interface, optimization, and line balancing functions.
- Establishes a production plan that considers feeder rearrangement when changing a model using JOB Planning.



#### Offline Component Registration and Management (T-ELITE)

- Possible to register the information on a new component quickly using the built-in camera.
- · Performs integrated management of the change in the component information.
- Possible to easily search / modify / duplicate / delete the component information registered in the Part Database.



#### Component Reel Barcode Issue and Registration (T-Part)

· Creates and manages the component reel information by issuing and registering the reel barcode to the component reel.



#### Feeder History Management Tool Support (T-Feeder)

- Manages the feeder calibration history to maintain the feeding quality.
- Possible to easily examine the position of the tape feeder necessary for the next production.



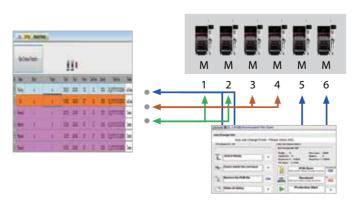
#### Possible to Prepare the Feeder in Advance of **Production**

- · Minimizes the model changing time using a docking cart before changing a model.
- Helps rearrange feeders easily taking into consideration a maximum of 8 sets of docking carts. (Feeder workstation or FLMS)



#### **Auto JOB Change (T-OLP)**

· Uses the 'Production Reservation' function to automatically change the family models (Multi JOB) in order and reduces production time.



#### **Component Misplacement Prevention**

- Inspects collectively whether components supplied by all feeders are the same as those set in the PCB program.
- Prevents misplacement errors by checking whether an appropriate component reel is installed in the corresponding feeder slot.

#### **Production History Management System (LTS)**


• Minimizes the range of recall and defective PCB repair that may occur later through the Lot tracking of production.



T-Part T-PVS in Station Lot-Tracking System Lot Logging Database

#### Prevents Production Delay due to a Shortage of Components (T-IT)

- Automatically manages the quantity of components remaining in the reel in use to help prepare components in shortage in advance.
- · Adds components in shortage in the Material Request List automatically. Then the material room supplies the components in shortage in real time.



#### **Factory Monitoring and Remote Control** System (T-Mobile)

- Possible to monitor the factory through remote connection and to check the error message of the machine/system.
- Possible to check and control the operation conditions of the machine by remote connection to the machine through a tablet device.

#### **Line Management**

#### Major Production Index (KPI) Management and Monitoring (T-PNP)

• Monitors six production indexes and monitors the trend of each index in real time to help take measures against a problem with the line quickly.

#### Warning against Production Model Change (T-PNP)

• Warns the user against a production model change in advance to prevent a delay in model changing time.

#### **Production History Inquiry and Reporting (T-PNP)**

• Inquires about the production history by major index and supports the reporting function through a production index mailing system.

#### Analysis of the Cause of Defects by Period (T-PNP)

• Examines the cause of defects by analyzing the trend of the production data during a specific period of time and presents solutions.

#### Alarm Transmission and Maintenance (T-PNP)

• When a major defect occurs, transmits an alarm to the manager to help them take immediate measures against the cause of the defect at the spot.

#### M2M Communication Support (T-PNP)

• Prevents a defective placement by sharing data between in-line machines and improves productivity.

#### T-PnP





Warn against model change

	Linett in	Lovell
12	OF SER PERSON	THE PART THE PART AND
47		
-	1000 0	steen de
	2 2 4 2	2
733,333	O' see	(E) 1000 0
Married .	on intra and	
1,371	Lines (2	Mani p
I maren	IN .	m (4)
593	man o	ine o
990	2001 448	100 A22
XIII	-	
84		
C 100.000	1000	
3017	F2240000	7.8617.6
1600 8 6	1.522 (414.9)	

HEAD IF 1 24 SH \*\*\*\*

Alarm & Maintenance

## **HM SERIES LINE**



LED Electronic Display





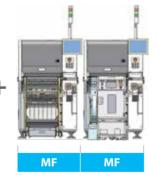














## Tape Feeder

	W4P1	8 mm	12 mm	16 mm	24 mm	32 mm	44 mm	56 mm	72 mm
Tape Width (mm)	4	8	12	16	24	32	44	56	72
Feeding Pitch (mm)	1	2, 4	Min. 4 / Max. Tape Width						
Reel Diameter (mm)	Ø180	Ø178 ~ 330	Ø178 ~ 380	Ø178 ~ 380	Ø178 ~ 380	Ø178 ~ 380	Ø178 ~ 380	Ø178 ~ 380	Ø178 ~ 380
Application	HS	HS / MF	HS / MF	HS / MF	MF	MF	MF	MF	MF

## **ACCESSORY**

#### **HM Feeder**

Stick Feeder

Developed a new HM feeder (8mnm), which reduces feeding time by approximately 24% compared to that of existing feeders.





Applicable Stick Size (mm)	Min. 300(L) Max. 34(W) x 600(L) x 9 Max. Stick Width: 13mm (when applying 2 sticks)
Installable Stick Quantity	2
Number of Occupied Slots	5
Range of Applicable Components (mm)	Min. 5 x 5 x 1.5 Max. 31 x 31 x 6
Types of Applicable IC Chips	Small Odd-shape Component / Insert Component SOP Type (Small Outline Package) SOJ Type (Small Outline J-lead) QFP Type (Quad Flat Package) PLCC Type (Plastic Leadless Chip Carrier)



#### **Flux Dipping Unit**

Distributes flux by sliding method, allowing high speed and high precision POP packaging.

Flux Application Range (Thickness)			
Film Size	56.5 mm (X) x 56.5 mm (Y)		
Film Forming Time	Less than 3 seconds (based on the squeegee		
	reciprocating time)		
Control Range	0.015mm ~ 0.35mm (Squeegee Gap)		
Minimum Application Thickness Adjustment Unit			
	10 μm		
Number of Occupied Slots When Installing			
	7		
Flux Viscosity			

 $101 \sim 20 \text{ Pa.S}$  (Operating Temperature  $24 \pm 4^{\circ}\text{C}$ )



#### **Tray Feeder**

Outline Dimension (mm)	564.6(W) x 750(L) x 918.2(H)
Weight (kg)	Max. 190
Tact Time	4.6 seconds (Single staged → 10-staged)
Tray Size (mm)	Min. 200 x 100 Max. 320 x 230
Magazine	1 Tray / Pallet 10 Pallet / Magazine 2 Magazine / Tray Feeder







Tray Feeder Equipped with a Flux Dipping Unit

 $<sup>\</sup>label{productivity} \mbox{ \ensuremath{\mathtt{W}} Productivity may differ depending on the operation conditions of a customer.}$